

Installation Guide for Kurzweil 3000 Web License (Visual Walkthrough) Macintosh Version 20

Updated July 17, 2020

Follow the instructions in this guide to download, install, and get started with Kurzweil 3000[®] Web License (Kurzweil 3000).

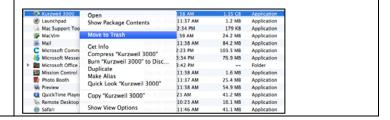
Table of Contents

First remove any older versions of Kurzweil 3000	. 1
Change your Mac's security settings	. 1
Download Kurzweil 3000 Web License	2
Install Kurzweil 3000 Web License	. 3
Download/Install the Acapela Voices (Optional Step)	. 3
Install the Firefox Read the Web add-on (Optional Step)	5
Install the Chrome Read the Web add-on (Optional Step)	7
Your Kurzweil 3000 username and password	9
Accessing Kurzweil 3000 for Web Browsers	. 6

First remove any older versions of Kurzweil 3000

Before you attempt to install Kurzweil 3000, make sure that you've first **uninstalled** any older version of Kurzweil 3000 on your computer by following the instructions below. Uninstalling an older version of Kurzweil 3000 will not cause you to lose any Kurzweil documents (.kes files), so you don't have to worry about losing your work.

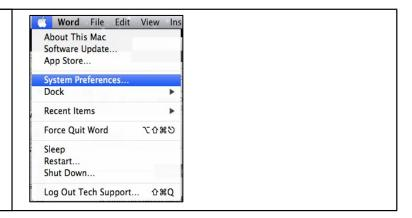
- From the Applications folder delete Kurzweil 3000 (or drag it to the Trash).
- 2. Then Empty the Trash.



Change your Mac's security settings

By default Macintosh® computers are set to **not** allow applications to run if they were downloaded from outside the Mac App Store. So before you download and install Kurzweil 3000, you must first allow such applications to run in your **Security & Privacy** settings.

Go to Apple Icon > System Preferences... > Security & Privacy.



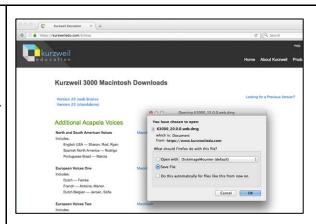
Download Kurzweil 3000 Web License

Before you can install and use Kurzweil 3000 you must first download the software.

1. You can download the latest Kurzweil 3000 Macintosh software for free from this webpage:

www.kurzweiledu.com/k3mac.

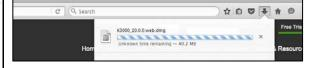
2. Click the link for Kurzweil 3000 Version 20 (web license). Then click Save File to start downloading Kurzweil 3000.



Click the download arrow button near the top-right corner of your web browser. You'll see the status of the download.

Note: The **download arrow** button may look different depending on what web browser you're using – Chrome, Firefox or Safari.

 It may take several minutes to an hour to download the file. Wait for it to finish downloading. **Double-click** the .dmg file to open it.



Install Kurzweil 3000 Web License

With the installer file downloaded, you're ready to install Kurzweil 3000 on your computer.

1. From the DVD window or the location to where you kurzweil saved the downloaded file, double click the .DMG file. 2. A window is displayed containing the Kurzweil 3000 installation package, the Acapela Voices kurzweil 3000 installation package, the Readme file, the Documentation folder, the Extras folder, and the Sample Files folder. Kurzweil 3000.pk 3. Double-click the Kurzweil 3000.pkg icon. The Install Install Kurzwell 30 Welcome to the Kurzweil 3000 Installer Kurzweil 3000 window is displayed. To get started, click on Continue Click the **Continue** button in the Install Kurzweil 3000 he Kurzweil Web site at www.kurzweiledu.com window to start the installation wizard. Follow the instructions in the windows that display until the installation has completed. Go Back | Continue 5. You can open Kurzweil 3000 by double-clicking the app icon in your Applications folder. The first time you open the app, you may receive a security warning. If "Kurzweil 3000.app" is an application you receive such a warning, click the Open, Yes, downloaded from the Internet. Are you Allow, or OK button. sure you want to open it?

Download/Install the Acapela Voices (Optional Step)

Extra high quality Acapela text-to-speech voices may be installed for use in Kurzweil 3000. Each voice package must be downloaded and installed separately. The voice packages contain voices with English or Australian accents and additional foreign languages, such as German or Dutch. Follow the instructions below to download and install these voices.

(7)

Open

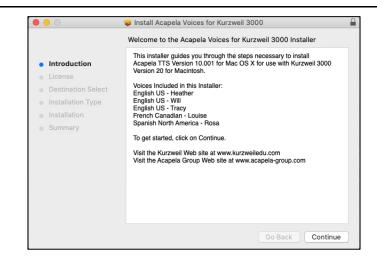
Firefox.app downloaded this file today at 9:06 PM.

Cancel

1. From the initial Installation screen, double-click the InstallAcapelaVoices.pkg icon.



2. The Install Kurzweil 3000 window is displayed. Click the **Continue** button and then follow the prompts to complete the installation.




You can also install additional voice packages from downloads on our website.

1. You can download the Acapela voices for free from this webpage:

https://www.kurzweiledu.com/k3mac.

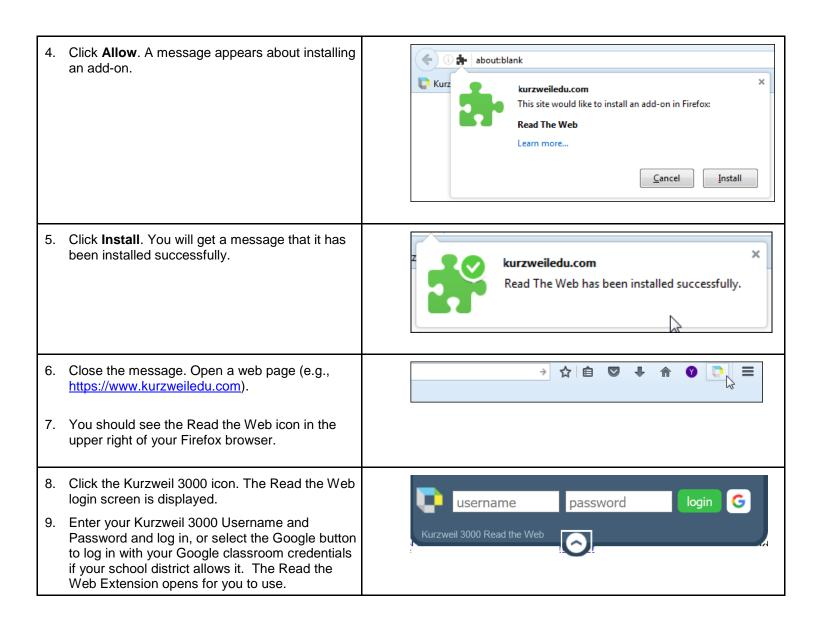
- Find a voice package you'd like to use, such as the North and South American Voices. Click the Macintosh download link for the voice package. Then click the Save File button to start downloading it.
- After the file finishes downloading, open it by double-clicking it. This will start an installation process. Follow the prompts to install the additional voice package.



Install the Firefox Read the Web add-on (Optional Step)

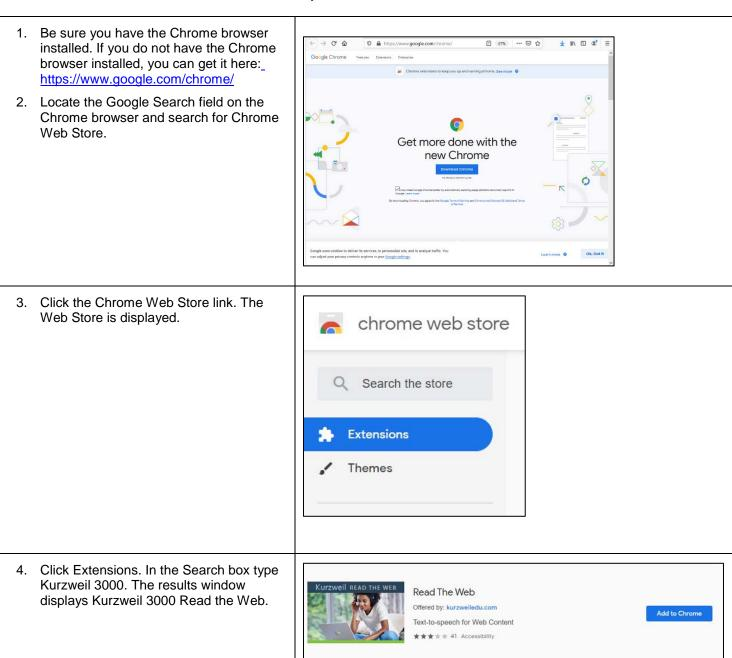
After you install Kurzweil 3000, it is recommended to install the Read the Web add-on for Mozilla Firefox[®]. This will install a toolbar into Firefox that will let you read some web pages in your web browser with Kurzweil 3000 voices. The Kurzweil 3000 Read the Web extension enables the Kurzweil 3000 Read the Web application to work with Firefox version 50 or greater. This requires Macintosh OS 10.9 or greater and Kurzweil 3000 Web License Edition. Follow the instructions below to add the Kurzweil 3000 Read the Web extension to your Firefox Browser.

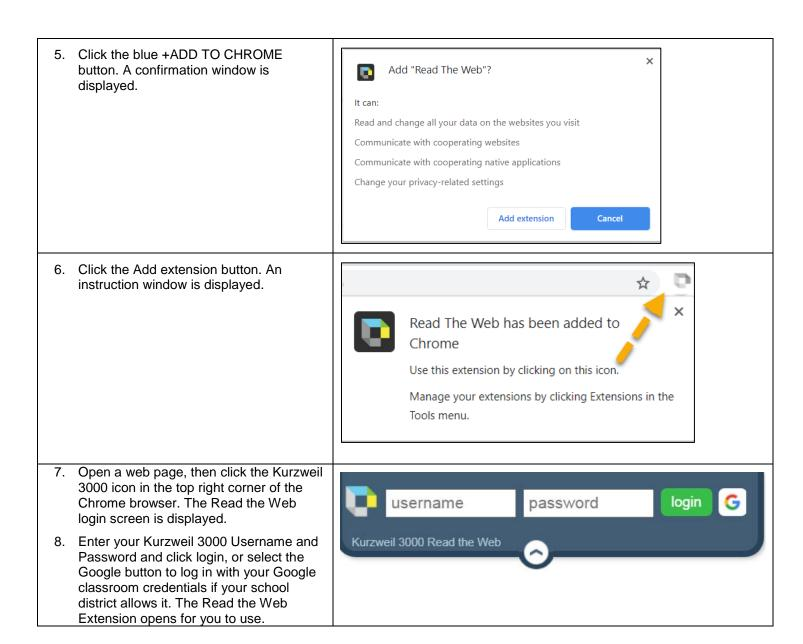
1. If you do not have Mozilla Firefox, you can download it here: https://www.mozilla.org/en-US/. **Firefox** Browser After Mozilla Firefox is installed and working, you're ready to install the Read the Web add-on. **Get the latest** Firefox browser. Automatic privacy is here. Download Firefox to block over 2000 trackers. 0 (0) 8 2. Open the Kurzweiledu.com Download Center and click Software Updates. OTHER TOOLS 3. When the Updates page opens, scroll down to Chrome Extension for Read the Web OTHER TOOLS. Click Firefox Extension for Firefox Extension for Read the Web Read the Web. A page will open with Other Tools for Version 20 instructions and a link. Read the instructions. Other Tools for Version 20 4. Click the link at the bottom of the Read the Web instructions. kurzweiledu.com Firefox prevented this site from asking you to install Note: You may get a warning about Firefox software on your computer. blocking installation. Allow



Install the Chrome Read the Web add-on (Optional Step)

The Kurzweil 3000 Read the Web extension enables the Kurzweil 3000 Read the Web application to work with Chrome. This application is for the Kurzweil 3000 Web License Edition only, version 20 or greater. Note that you won't be able to install the Read the Web extension from within the Kurzweil 3000 application. Follow the instructions below to add the Kurzweil Education Read the Web extension to your Chrome Browser.





Your Kurzweil 3000 username and password

You are ready to log in and use Kurzweil 3000 Web License Edition. When you open the Kurzweil 3000 software on your computer it will prompt for your username and password. Use the username and password your administrator provided or select the Google button to login with your Google classroom credentials if your school district allows it. This username and password can be used to log in to Kurzweil 3000 and Kurzweil 3000 for Web Browsers.



Accessing Kurzweil 3000 for Web Browsers

Kurzweil 3000 for Web Browsers is a combination web-based reading tool, online file storage system, and account management system.

A user account should have been created for you in Kurzweil 3000 for Web Browsers (https://www.kurzweil3000.com). If you were not provided a username and password, please contact someone at your organization leading the implementation of Kurzweil 3000 for Web Browsers.

You can log in and access the Kurzweil 3000 for Web Browsers here: https://www.kurzweil3000.com. Use your Kurzweil 3000 username and password or select the Google button to login with your Google classroom credentials if your school district allows it.



You can also download the Kurzweil 3000 iPad[®] app for free from the Mac App Store: https://itunes.apple.com/us/app/k3000/id535277727?mt=8.

Educators primarily use the Kurzweil 3000 for Web Browsers for its user management system, creating user accounts for others.

Students primarily use its web-based reading tool, letting them read files uploaded to the online file storage system called the *Universal Library*.